

ABN 43 064 478 842

231 osborne avenue clayton south, vic 3169 PO box 1548, clayton south, vic 3169 t 03 9265 7400 f 03 9558 0875 freecall 1800 680 680 www.tmgtestequipment.com.au

## Test & Measurement

### sales

- rentals
- calibration
- repair
- disposal

### **Complimentary Reference Material**

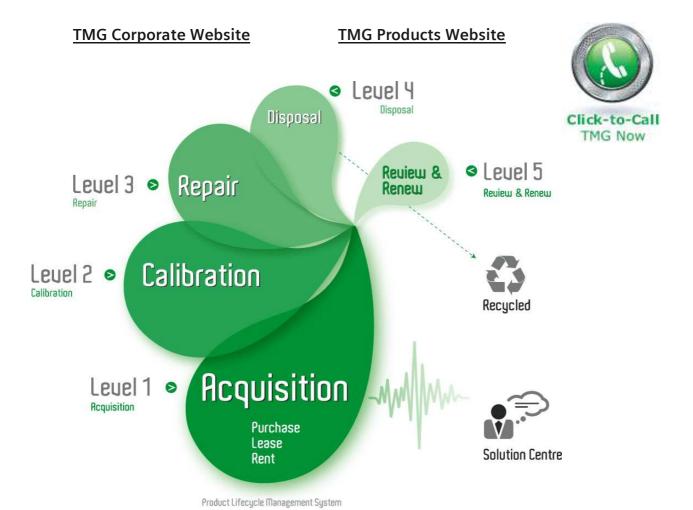
This PDF has been made available as a complimentary service for you to assist in evaluating this model for your testing requirements.

TMG offers a wide range of test equipment solutions, from renting short to long term, buying refurbished and purchasing new. Financing options, such as Financial Rental, and Leasing are also available on application.

TMG will assist if you are unsure whether this model will suit your requirements.

Call TMG if you need to organise repair and/or calibrate your unit.

If you click on the "Click-to-Call" logo below, you can all us for FREE!



#### **Disclaimer:**

All trademarks appearing within this PDF are trademarks of their respective owners.









# **Digital Multimeters**


Precision and versatility for bench or systems applications







### **Exceed your expectations for performance and value**




accuracy and 6.5 digit resolution.

Ave 1.000032

StdDv .000056

/Max 15.0000V= /Min 10.0000V≔ START

Use the built-in TrendPlot paperless chart recorder to graphically identify the extent of drift and intermittent events in analog circuits.



View results in Histogram mode to reveal stability or noise problems in analog circuits.

### The Fluke 8845A and 8846A 6.5 digit precision multimeters have the precision and versatility to handle your most demanding measurements, on the bench or in a system. These meters are both high performance and feature rich, yet also remarkably easy

These digital multimeters perform the functions you would expect to see in a multifunction DMM, including measuring volts, ohms, and amps. Basic V dc accuracy of up to 0.0024 %, 10 A current range, and a wide ohms range give you an unbeatable combination of measurement capability.

You can also use the 8845A and 8846A to measure temperature, capacitance, period, and frequency-the functions of a counter, capacitance meter, and thermometer are built in for unparalleled versatility. Extend the meters' utility even more with their graphical display modes, including Trendplot<sup>™</sup> paperless recorder mode, statistics and histograms-features you won't find on other multimeters.

Of course, these meters are also durable and dependable, features you expect from any Fluke meter. This unique combination of features and performance makes the 8845A and 8846A an unbeatable value for a wide variety of applications, including manufacturing test, research and development, and service.


### **Features** at a glance

- 6.5 digit resolution
- Basic V dc accuracy of up to 0.0024 %
- Dual display
- 100 µA to 10 A current range, with up to 100 pA resolution
- Wide ohms ranges from 10  $\Omega$  to 1 G $\Omega$ with up to 10  $\mu\Omega$ resolution
- 2 x 4 ohms 4-wire measurement technique
- Measures frequency, capacitance, period, temperature (8846A)
- USB memory drive port (8846A)
- Fluke 45 and Agilent 34401A emulation
- Graphical display
- Trendplot™ paperless recorder mode, statistics, histogram
- CAT I 1000 V. **CAT II 600 V**

With 14 measurement functions, math and analysis modes, the 8845A/8846A will meet the needs of any test, research and development, or service application.



### A perfect fit for many applications, in a system or on the bench.



### Easy to integrate into your automated test system

The 8845A and 8846A meters can be incorporated easily into your automated test system. These meters emulate several legacy bench DMMs, allowing them to be substituted easily into existing systems. SCPI compatibility and drivers allow them to work with most available application and development languages.

Front and rear inputs let you easily make connections where it's most convenient, whether the meter is rack-mounted or used on a bench. Multiple interfaces provide compatibility to existing and new standards.

Reading rates are greater than 1000 readings per second giving you the throughput you need for systems applications.

#### Versatile solutions for advanced test applications

These meters let you take test and troubleshooting to a new level. Set up the 8845A or 8846A to take measurements over a period of time and display them graphically on the DMM's screen, for real time trending analysis. Graphical trending analysis can highlight drift and signal fluctuations, as well as intermittent errors that can't be seen on a numerical display.

Using the graphical display, the 8845A and 8846A can simultaneously display a histogram and multiple statistical values such as mean, min, max and standard deviation calculated using real time measurements. Analyzing a measured values distribution over time can highlight potential reoccurring out-of-tolerance problems.

The ability to make dual simultaneous measurements and display them in graphic or numeric format adds new tools to the test system and design engineer's toolbox of tricks for solving or validating analog circuits.

Save measurement results to USB memory and transfer the data to a PC for detailed analysis. Or use the Ethernet connection to transport data over a network.

Extended current and ohms ranges and additional capabilities such as temperature and capacitance increase the variety of measurements you can make and tests you can perform with a single instrument.

#### Perfect for benchtop research and development

Research and development applications demand measurement performance and flexibility. The 8845A and 8846A meet these needs, with excellent performance in all measurement functions. It's easy to use and adapts easily to almost any benchtop application.





### Dual display and versatile graphical capabilities

The 8845A/8846A feature a unique dual display that allows you to measure two different parameters of the same signal from one test connection. To reveal signal quality issues like drift, intermittants and stability, view data as a real time trend plot or histogram, with the unique analyze mode. You won't find graphical display capabilities like these on any other instrument in this class.



### Perform 4-wire measurements with only two leads

Patented split terminal jacks for the  $2 \times 4$  ohms function allow you to perform 4-wire measurements using only two leads instead of four. A special test lead accessory is available to enable you to establish the connection. You get excellent resolution and accuracy plus the convenience and ease of using a single pair of leads.



### Multiple connectors give you maximum flexibility

Choose from several interfaces to connect the 8845A/8846A to a personal computer: serial, IEEE-488, and Ethernet come standard on both models. A USB device port is included on the 8846A meter for convenient data transfer to and from a PC via a portable USB storage device.



### FlukeView<sup>®</sup> Software and drivers add PC power and application compatibility.

FlukeView Forms increases the power of your Fluke tool by enabling you to document, store and analyze individual readings or series of measurements, then convert them into professional-looking documents. Log live readings while connected to a PC or store, display and share readings in interactive forms, graphs and tables. Create customized, professional looking documents that can be printed or emailed. FlukeView Forms software includes easy-to-use standard forms.

Instrument programming drivers, DLL files and support information are included to get your test system up and running as quickly as possible.

#### FlukeView® Forms Basic

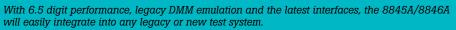
The Fluke 8845A/8846A ship with a free copy of FlukeView Basic. Transfer data points from your meter to your PC and use the two standard, non-customizable forms to display your readings in table or graphical form. For a larger array of forms or to use FlukeView® Forms Designer to customize your forms, upgrade to FlukeView® Forms version 3.0 with FVF-UG.

#### Fluke 45 and Agilent 34401A emulation

The 8845A/8846A emulate operation and programming commands of the Fluke 45 and Agilent 34401. Emulation shortens the learning curve and makes it easy to fit the 8845A or 8846A into existing test systems.

### Fluke support completes the equation of value

Like all Fluke products, the 8845A/8846A are built to provide years of dependable service. However, if you do need calibration or repairs, you can turn to our global network of direct and representative service centers strategically located around the world. Each offers a full range of support services.







pecifications	8845A	8846A	
Display	VFD Dot Matrix		
Resolution	6.5	Digits	
Measurement Function	Accuracy, $\pm$ (% of reading + % of range),		
	one year aft	er calibration	
V DC			
Ranges	100 mV to 1000 V		
Max. Resolution	10	0 nV	
Accuracy	0.0035 + 0.0005	0.0024 + 0.0005	
V AC			
Ranges	100 mV to 750 V	100 mV to 1000 V	
Max. Resolution		0 nV	
Accuracy	0.06 + 0.03	0.06 + 0.03	
Frequency	3 Hz to	300 KHz	
Resistance	Vos	Voc	
2x4 Wire	Yes	Yes	
Ranges Max. Resolution	100 Ω to 100 MΩ	10 Ω to 1 GΩ	
Accuracy	$100 \mu\Omega$ $0.010 + 0.001$	$10 \mu\Omega$ $0.010 + 0.001$	
Accuracy A DC	0.010 + 0.001	0.010 + 0.001	
Ranges	100 μA to 10 A	100 μA to 10 A	
Max. Resolution	100 pA	100 µA to 10 A	
Accuracy	0.050 + 0.005	0.050 + 0.005	
A AC	0.000 1 0.000	0.000 1 0.000	
Ranges	10 mA to 10 A	100 μA to 10 A	
Max. Resolution	10 μΑ	100 pA	
Accuracy	0.10 + 0.04	0.10 + 0.04	
Frequency	3 Hz to 10 kHz	3 Hz to 10 kHz	
Freq/Period			
Ranges	3 Hz to 300 kHz	3 Hz to 1 MHz	
Max. Resolution	1 μHz	1 μHz	
Accuracy	0.01 %	0.01 %	
Continuity/ Diode Test	Yes	Yes	
Capacitance			
Ranges	_	1 nF to 0.1 F	
Max. Resolution	_	1 pf	
Accuracy	_	1 %	
Temperature			
Туре		Platinum RTD	
Range	_	-200 °C to +600 °C	
Max. Resolution	_	0.01 °	
Accuracy	_	0.06 °	
Math Functions			
	7ero Min/May/At	verage, Std Dev; mx+b	
dB/dBm	Yes Yes		
-	100	100	
Advanced Functions			
Statistics/Histogram	Yes		
Trendplot	Yes		
Limit Test	Yes		
Innut Outnut			
Input Output			
USB Memory	_	USB memory drive port	
Real Time Clock	_	Yes	
Interfaces	RS 232, IEE-488.2, Ethernet, USB (with optional adaptor)		
Programming Languages/	SCPI (IEEE-488.2), Agilent 34401A, Fluke 45		
Modes			
General			
	0.01 (0.01)		
Weight	3.6 kg (8.0 lbs)		
Size (HxWxD)		88 mm x 217 mm x 297 mm (3.46 in x 8.56 in x 11.7 in)	
Safety		Designed to comply with IEC 61010-1 2000-1, ANSI/ISA-S82.01-1994, CAN/CSA-C22.2 No. 1010.1-92	
	CAT I 1000 V, CAT II 600 V One year		

### **Ordering Information**

#### Models

8845A 6.5 digit precision multimeter, 35 ppm

8846A 6.5 digit precision multimeter, 24 ppm USB mem

#### **Options and Accessories**

TL71 Test Lead Set, Premium DMM

TL910 Precision Electronic Probe Set

884X-SHORT 4-Wire Short

TL2X4W-PT 2x4 Wire Ohms Test Lead 2 mm Probe Tip

884X-RTD 100 Ohm RTD Temperature Probe

884X-512M USB Memory 512 M

884X-1G USB Memory 1 GB

Y8022 IEEE488 cable (2 m)

884X-USB USB to RS232 cable adapter

FVF-UG FlukeView Forms Software Upgrade—No Cable

Y8846 Rack Mount Kit

Fluke supports you by supplying information about Fluke tools and how to use them. Visit the Fluke web site at www.fluke.com for product descriptions, application notes and white papers. You will also find newsletters, online communities, downloadable manuals, and much more.

### Fluke. Keeping your world up and running.™

**Fluke Corporation** 

PO Box 9090, Everett, WA USA 98206

Fluke Europe B.V.

PO Box 1186, 5602 BD

Eindhoven, The Netherlands

For more information call:

For more information call: In the U.S.A. (800) 443-5853 or Fax (425) 446-5116 In Europe/M-East/Africa +31 (0) 40 2 675 200 or Fax +31 (0) 40 2 675 222 In Canada (800)-36-FLUKE or Fax (905) 890-6866

From other countries +1 (425) 446-5500 or Fax +1 (425) 446-5116

Web access: http://www.fluke.com

©2006 Fluke Corporation. All rights reserved. Specifications subject to change without notice. Printed in U.S.A. 7/2006 2547535 B-EN-N Rev A Pub\_ID: 11035-eng Rev 01