

ABN 43 064 478 842

231 osborne avenue clayton south, vic 3169
PO box 1548, clayton south, vic 3169
t 03 9265 7400 f 03 9558 0875
freecall 1800 680 680
www.tmgtestequipment.com.au

Test & Measurement

Complimentary Reference Material

- 🖻 sales
- rentals
- calibration
- 🖻 repair
- disposal

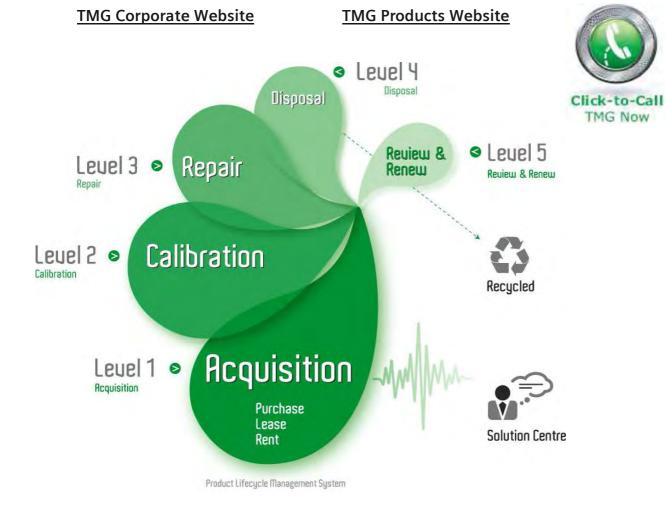
This PDF has been made available as a complimentary service for you to assist in evaluating this model for your testing requirements.

TMG offers a wide range of test equipment solutions, from renting short to long term, buying refurbished and purchasing new. Financing options, such as Financial Rental, and Leasing are also available on application.

TMG will assist if you are unsure whether this model will suit your requirements.

Call TMG if you need to organise repair and/or calibrate your unit.

If you click on the "Click-to-Call" logo below, you can all us for FREE!



Disclaimer:

All trademarks appearing within this PDF are trademarks of their respective owners.

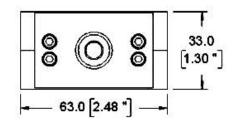


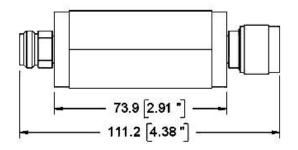
Fixed Coaxial Attenuator Low-Profile Mountable

DC – 2.5 GHz

Model WA42

150 Watts





Features

Type N, SMA, or DIN 7/16 stainless steel M/F connectors per MIL-STD-348A, interface dimensions mate nondestructively with MIL-PRF-39012. Designed to meet MIL-DTL-3933 environmental specification. Unit may be mounted in any position.

Specifications

Nominal Impedance: 50 ohms.

Frequency Range: DC - 2.5 GHz.

Nominal dB Values: 3 - 40 dB.

Power Sensitivity: < 0.0001 dB/dB/W.

Power Rating: 150W CW / 10 KW peak; Unidirectional. Peak power of 5Kw; 5 µsec pulse width; 0.5% duty cycle, with case temperature held to +100°C maximum using conductive heat sink.

Temperature Range: -55°C to +100°C.

Temperature Coefficient: < 0.0004 dB/dB/°C.

Standard Nominal Values and Deviations:

Attenuation (dB)	Accuracy ± dB
3-40	0.5

Maximum VSWR:

ALC: N

Frequency (GHz)	VSWR
DC - 2.5	1.10

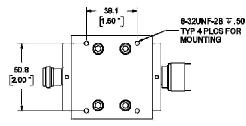
Construction: Aluminum alloy body with passivated stainless steel connectors.

Calibration: Insertion Loss and VSWR performed across frequency range. Calibration test data available at additional cost.

Physical Dimensions:

Connector Type	Length	Weight kg/oz
N Туре	174.24 (8.86)	.85/30
SMA	189.89 (7.47)	.79/28
DIN 7/16	265.68 (10.46)	1.02/36

Note: Dimensions are given in mm (inches) and are maximum, unless otherwise specified





WEINSCHEL ASSOCIATES TEL: 877.948.8342 / 301.963.4630 Fax: 301.963.8640 WEB: http://www.WeinschelAssociates.com EMAIL: sales@WeinschelAssociates.com