

ABN 43 064 478 842

231 osborne avenue clayton south, vic 3169
PO box 1548, clayton south, vic 3169
t 03 9265 7400 f 03 9558 0875
freecall 1800 680 680
www.tmgtestequipment.com.au

## Test & Measurement

### **Complimentary Reference Material**

- 🖻 sales
- rentals
- calibration
- 🖻 repair
- disposal

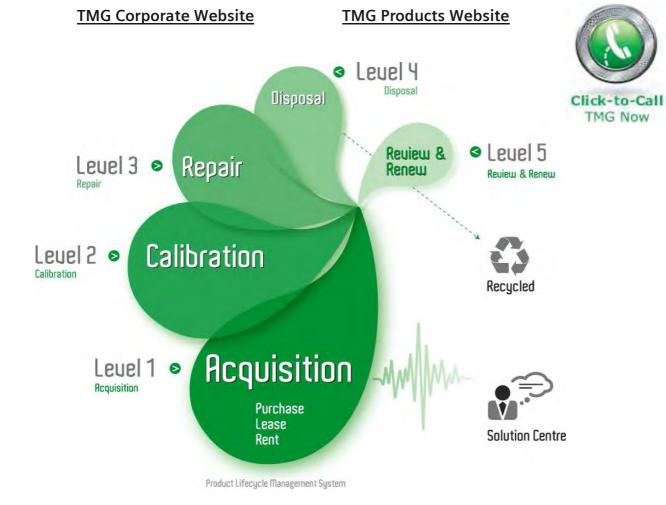
This PDF has been made available as a complimentary service for you to assist in evaluating this model for your testing requirements.

TMG offers a wide range of test equipment solutions, from renting short to long term, buying refurbished and purchasing new. Financing options, such as Financial Rental, and Leasing are also available on application.

TMG will assist if you are unsure whether this model will suit your requirements.

Call TMG if you need to organise repair and/or calibrate your unit.

If you click on the "Click-to-Call" logo below, you can all us for FREE!



#### **Disclaimer:**

All trademarks appearing within this PDF are trademarks of their respective owners.

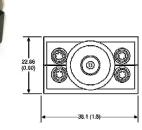


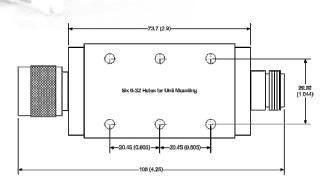
## Fixed Coaxial Attenuator Low-Profile Mountable

# **MODEL WA72**

**50 WATT** 

DC – 8.5 GHz Bi-directional





Features

Designed to comply with MIL-DTL-3933.

Bidirectional in power.

Conductive Cooling.

Flat base with mounting holes.

### Specifications

Nominal Impedance: 50 ohms.

Frequency Range: DC – 8.5 GHz.

Nominal dB Value: 1 – 40 dB.

**Power:** 50W CW average bi-directional to 25°C; Peak power of 5KW; 5 µsec pulse width; 0.5% duty cycle, with case temperature held to +100°C maximum using conductive heat sink.

Power Sensitivity: < 0.005 dB/dB/W.

Temperature Range: -55°C to 125°C.

**Temperature Coefficient:** < 0.0004 dB/dB/°C.

**Standard Nominal Values and Deviations:** 

Attenuation	Accuracy ± dB	
(dB)	DC – 4.0 GHz	4.0 – 8.5 GHz
1 - 40	0.40	0.75

**Connectors:** Type N or SMA stainless steel M/F connectors per MIL-STD-3448A, interface dimensions mate nondestructively with MIL-PRF-39012.

**Construction:** Black Aluminum alloy body with passivated stainless steel connectors. Gold plated beryllium copper male/female contacts.

**Calibration:** Insertion Loss and VSWR performed across frequency range. Calibration test data available at additional cost.

#### Maximum VSWR:

Frequency (GHz)	VSWR
DC – 4.0	1.20
4.0 - 8.5	1.30

Weight: .14 kg/5 oz.

Physical Dimensions:

Length:

Connector	Length
Туре N	120.7 (4.3)
SMA	104.2 (4.1)

Note: Dimensions are given in mm (inches) and are maximum, unless otherwise specified.



WEINSCHEL ASSOCIATES TEL: 877.948.8342 / 301.963.4630 Fax: 301.963.8640 WEB: http://www.WeinschelAssociates.com EMAIL: sales@WeinschelAssociates.com

62